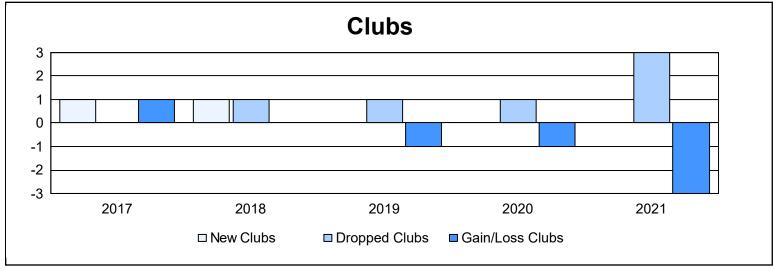
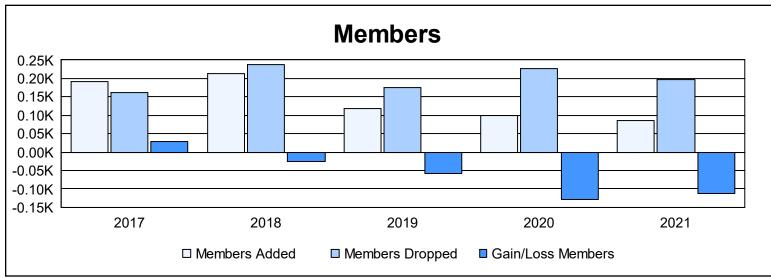
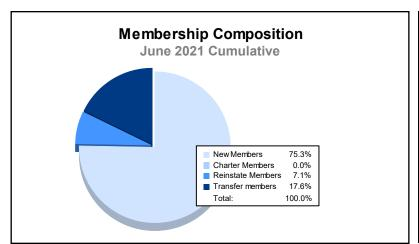
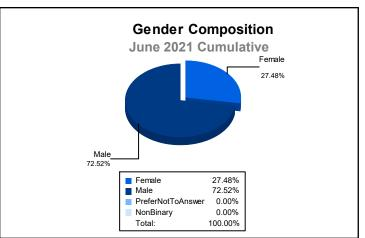
District 1 D As of June 2021 Cumulative

Year	New Clubs	Dropped Clubs	Gain/ Loss Clubs	New Members	Charter Members	Reinstate Members	Transfer Members	Total Member Added	Total Members Dropped	Gain/ Loss Members
2016-2017	1	0	1	150	23	7	11	191	163	28
2017-2018	1	1	0	173	30	1	8	212	238	-26
2018-2019	0	1	-1	99	2	6	12	119	176	-57
2019-2020	0	1	-1	80	5	8	6	99	228	-129
2020-2021	0	3	-3	64	0	6	15	85	198	-113
Average	0	1	-1	113	12	6	10	141	201	-59









MBR0065 Page 2 of 2 5/10/2022 2:53:34AM